

Rayleigh Motorist Centre

1 Daws Heath Road

Rayleigh SS67QJ

RAYLEIGH MOTORIST CENTRE

dam-

Customer Name	EXAMPLE	Reg:	EXAMPLE	
Vehicle Make	EXAMPLE	Mileage	EXAMPLE	
Model	EXAMPLE	Technician	EXAMPLE	

Electronics/Interior inspection

ECU Diagnosis - Complete vehicle diagnostics check

Central Locking - Check for correct operation.

Air con & Heating - Check operates correctly on all settings

<u>lition</u> 🌀 🗛 🥥

Exterior inspection

Body - Check for any accident damage/signs of previous body repair

Lights/Reflectors - Check for correct operation , inspect lenses for any

age, inspect for water ingress

Headlamp aim - check/adjust

Washer/wipers - check for correct operation/adjustment, check

terminals

Glass - check for any cracks/chips, check windscreen for any

Doors - check for correct alignment, check opens/shuts cor-

	18
Condition	<u> </u>
	000
	000
	000
	000
condition of	000
	000
lamination	$\cap \cap \cap$

Replaced (Y

rectly, check

Under bonnet inspection

Engine oil & oil filter - replace if necessary

Engine oil & oil filter - replace if necessary		00
Spark plugs - replace if necessary		$\circ\circ$
Air filter - replace if necessary		$\circ\circ$
Fuel Filter - replace if necessary		00
Engine - Inspect for any oil or coolant leaks		00
Cabin/Pollen filter - Renew filter(s) if nec-	essary	00
Screen wash - top up is required		00
	<u>Conditio</u>	<u>n 🜀 (A) (S</u>
Mounts - check all mounts are se-	re free from play	000
Drive Belts - check tension, inspect	or any wear/damage	000
Fuel System - check for any fuel leaks,	en- sure pipes are secure and routed correctly	000
Cooling System - pressure check	for any leaks, check coolant level and top up if	000
required		000
Cooling Fan - ensure all	cooling fans operate correctly	000
Radiator - check for	any leaks or damage, check radiator is secure	000
Exhaust - check for any	leaks or rattles, ensure exhaust is secure	000
Battery - check/	top up levels, check voltage reading and charge rate, grease	000
	7	

	10			
)rivetra	ALIKA / SCILICI	ension.	100 000	tion
HIVELLA				

Column - check for any excessive play Steering Rack & Gaiters - Check for excessive play and ensure the rack is secure, Steering check all gaiters for wear and tear 000 check for any fluid leaks, check condition of pipes and belts, check fluid level $\bigcirc\bigcirc\bigcirc$ Power Steering system -000

ensure battery is secure

and top up if needed Knuckles and joints - check for any excessive play

Wheel Alignment - check/adjust

Brakes - check brake components for wear and tear, check/top up fluid, check fluid quality

Condition (G)) (
---------------	------------

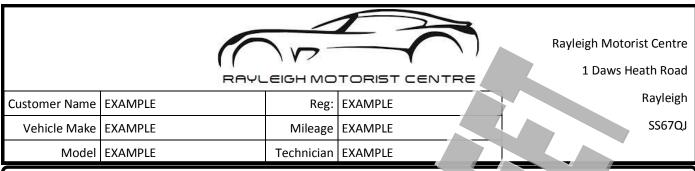
_	_	_	
$\overline{}$	$\overline{}$	$\overline{}$	
()	()	()	
$\overline{}$	$\overline{}$	\cup	

000

000

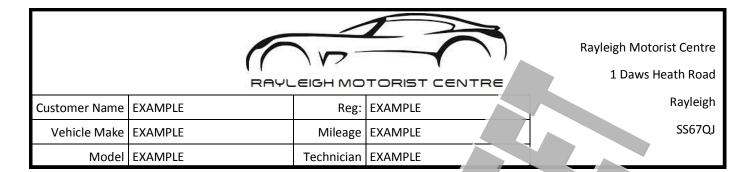
000

000




<u>Condition</u>			
G = Good			
A = Acceptable			
S = Severe			

Advisory Information	
Auvisory intormation	Advisory Information
	Advisory information



Tyre Pressure and inspection



Typ Pressure	Pressure at Inspection	Pressure after inspection
Left Front		
Right Front		
Left Rear		
Pight Col		